

POWER TRANSFORMER Chassis Mount: Universal

F-92A

Electrical Specifications (@25C)

1. Primary: 115V¹, 60 Hz 2. Secondary: 0-10V, 20VCT, 40VCT @ 0.75ADC²

3. Temperature Rise: 35C TYP (45C MAX allowed)

The F-92A is a chassis mount power transformer that was designed with multiple primaries and secondaries to give the user maximum flexibility. The F-92A is intended for use with full wave center tap or bridge rectifiers, but may be used with voltage doubler circuits at one half of the rated current.

Wound on a single channel nylon bobbin. Materials are UL recognized, Class B (130°C) rated.

Safetv:

These products are 100% hipot tested with an insulation of 1500V between primary and secondary windings as well as between the primary / secondary windings and the core.

Dimensions:

Ur	nits:	inc	hes

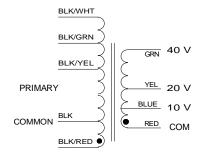
Н	W	D	MW	WD	
3.0	2.5	3.0	2.0	2.062	

Weight: 3.25 lbs

Connections:

Primary - 22AWG, UL 1015, 7.0 "± 1", strip & tin 0.250" ± 0.062" Secondary - 22AWG, UL 1015, 7.0 "± 1", strip & tin 0.250" ± 0.062"

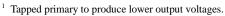
Schematic:



Primary	Secondary				
	GRN to RED	GRN to BLU	YEL to RED	BLU to RED	
BLK/YEL to BLK	40V CT	30V	20V CT	10V	
BLK/YEL to BLK/RED	38V CT	28.5V	19V CT	9.5V	
BLK/GRN to BLK	34V CT	25.5V	17V CT	8.5V	
BLK/GRN to BLK/RED	32V CT	24V	16V CT	8V	
BLK/WHT to BLK	30V CT	22.5V	15V CT	7.5V	
BLK/WHT to BLK/RED	28V	21V	14V CT	7V	

RoHS Compliance: As of manufacturing date February 2005, all standard products meet the requirements of 2011/65/EU, known as the RoHS initiative.

* Upon printing, this document is considered "uncontrolled". Please contact Triad Magnetics' website for the most current version.

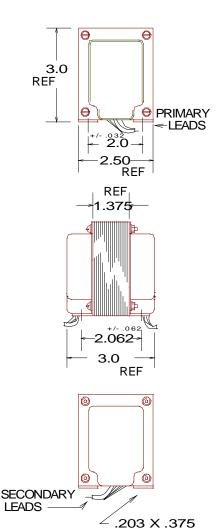


² DC amp rating with a full wave bridge rectifier.

Web: www.TriadMagnetics.com Phone 951-277-0757 Fax 951-277-2757

460 Harley Knox Blvd. Perris, California 92571





REF

MTG SLOTS (4)